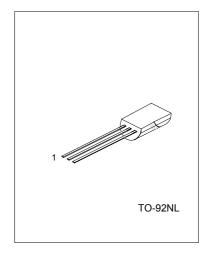
# LOW FREQUENCY POWER **AMPLIFIER**

### **FEATURES**

- \*Low frequency power amplifier
- \*Complement to 2SD468



1:EMITTER 2:COLLECTOR 3:BASE

## ABSOLUTE MAXIMUM RATINGS (Ta=25°C, unless otherwise specified)

PARAMETER	SYMBOL	VALUE	UNIT
Collector-Base Voltage	Vсво	-25	V
Collector-Emitter Voltage	VCEO	-20	V
Emitter-Base Voltage	VEBO	-5	V
Collector Current	lc	-1	А
Collector Peak Current	lc(peak)	-1.5	А
Collector Power Dissipation	Pc	0.9	W
Junction Temperature	Tj	150	°C
Storage Temperature	Tstg	-55 ~ <b>+</b> 150	°C

# FI FCTRICAL CHARACTERISTICS (Ta=25°C, unless otherwise specified)

CLECTRICAL CHARACTERISTICS (Ta=25°C, unless otherwise specified)							
PARAMETER	SYMBOL	TEST CONDITIONS	MIN	TYP	MAX	UNIT	
Collector to base breakdown voltage	V(BR)CBO	Ic=-10μA, IE=0	-25			V	
Collector to emitter breakdown voltage	V(BR)CEO	Ic=-1mA, RBE=∞	-20			V	
Emitter to base breakdown voltage	V(BR)EBO	IE=-10μA, IC=0	-5			V	
Collector Cut-Off Current	Ісво	Vcb=-20V, IE=0			-1	μΑ	
DC Current transfer ratio	hFE	Vce=-2V, Ic=-0.5A (note)	85		240		
Collector to emitter saturation voltage	Vce(sat)	Ic=-0.8A, IB=-0.08A (note)		-0.2	-0.5	V	
Base to emitter voltage	VBE	Vce=-2V, Ic=-0.5A (note)		-0.8	-1.0	V	
Gain bandwidth product	fτ	VcE=-2V, Ic=-0.5A (note)		350		MHz	
Collector output capacitance	Cob	Vcb=-10V, IE=0, f=1MHz		38		pF	

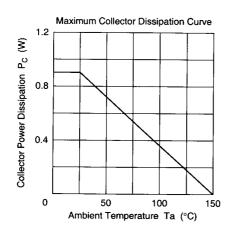
Note 1:Pulse test

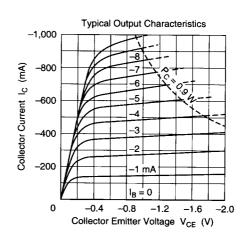
UTC UNISONIC TECHNOLOGIES CO. LTD

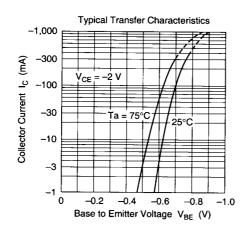
## CLASSIFICATION OF hee

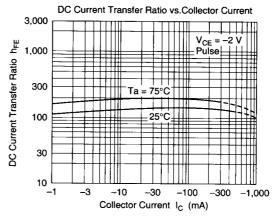
RANK	В	С
RANGE	85 - 170	120 - 240

## TYPICAL PERFORMANCE CHARACTERISTICS



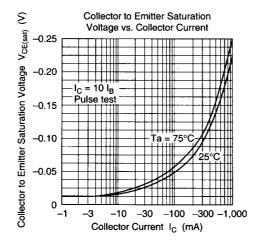


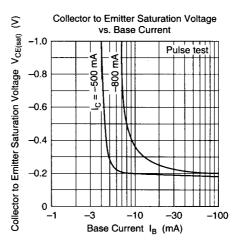


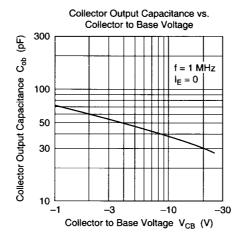


UTC UNISONIC TECHNOLOGIES CO. LTD

2







UTC assumes no responsibility for equipment failures that result from using products at values that exceed, even momentarily, rated values (such as maximum ratings, operating condition ranges, or other parameters) listed in products specifications of any and all UTC products described or contained herein. UTC products are not designed for use in life support appliances, devices or systems where malfunction of these products can be reasonably expected to result in personal injury. Reproduction in whole or in part is prohibited without the prior written consent of the copyright owner. The information presented in this document does not form part of any quotation or contract, is believed to be accurate and reliable and may be changed without notice.

UTC LINIS

UNISONIC TECHNOLOGIES CO. LTD